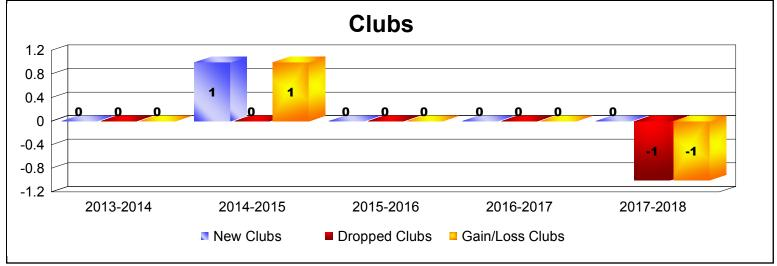
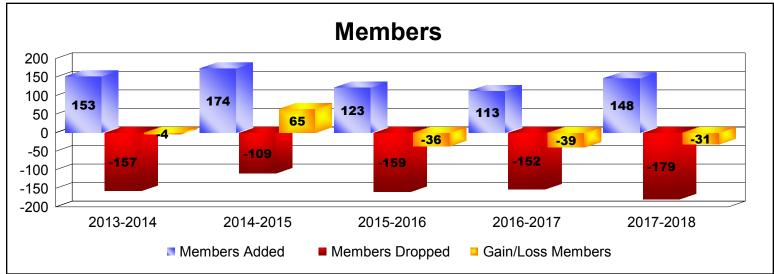
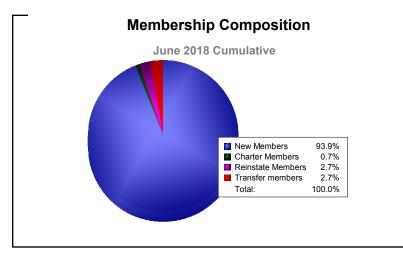
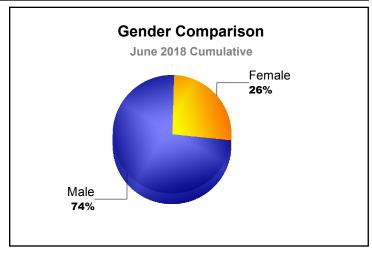
District 13 OH2 As of June 2018 Cumulative

Year	New Clubs	Dropped Clubs	Gain/ Loss Clubs	New Members	Charter Members	Reinstate Members	Transfer Members	Total Member Added	Total Members Dropped	Gain/ Loss Members
2013-2014	0	0	0	141	0	4	8	153	-157	-4
2014-2015	1	0	1	125	35	5	9	174	-109	65
2015-2016	0	0	0	114	0	3	6	123	-159	-36
2016-2017	0	0	0	105	0	5	3	113	-152	-39
2017-2018	0	-1	-1	139	1	4	4	148	-179	-31
Average	0	0	0	125	7	4	6	142	-151	-9









MBR0065 Page 1 of 1 8/27/2018 9:25:33AM